Theme 2 Jobs, Skills & Prosperity

MSG Programme Period 7 (Apr-Jun 2017) Performance Report

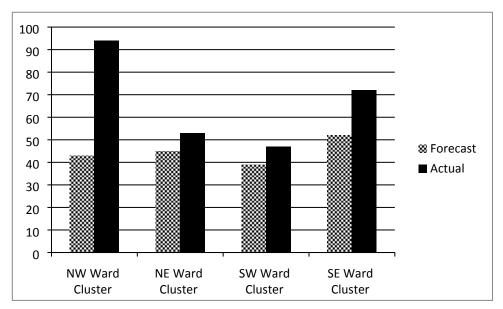
Theme 2 – Jobs, Skills & Prosperity: This theme focuses on seeking key outcomes including:

- Measurable increase in the numbers of people moved closer to the labour market and prepared for sustained employment.
- Reduce the numbers of residents in the borough with no qualifications or training
- Improved integration of pathway to work employment support services
- Reduction in numbers of residents negatively impacted by welfare reforms
- Minimisation of the number of residents facing housing repossessions
- Increase in the numbers of residents supported with addressing problem debts
- Increases in number of residents on low incomes receiving their correct benefit /tax credit entitlement
- Empowering residents and building resilience

Routeways to Employment

Geographical Breakdown

The table below shows the number of beneficiaries supported during the period April to June 2017 by Ward Cluster:



NW Ward Cluster	NE Ward Cluster	SW Ward Cluster	SE Ward Cluster
 Bethnal Green Spitalfields & Banglatown St Peter's Weavers 	Bow East Bow West Bromley North Bromley South Mile End	Shadwell St Dunstans St Katherine's & Wapping Stepney Green Whitechapel	Blackwall & Cubitt Town Canary Wharf Island Gardens Lansbury Limehouse Poplar

Routeways to Employment Project Portfolio - D&R

No. of live	No. of projects	No. of projects	No. of projects
projects – Apr-	classed as	classed as	classed as
Jun 2017	GREEN	AMBER	RED
9	8	1	0

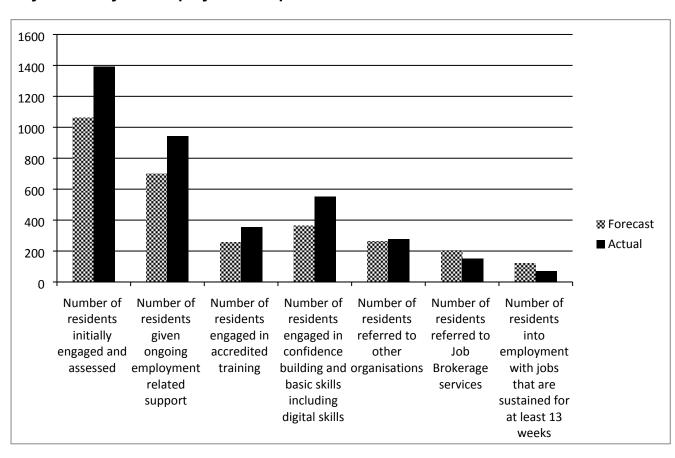
There are 9 active projects in this category; 8 of which are classed as 'Green' and are on course to meet the agreed expenditure targets, service outputs and outcomes as indicated in monitoring reports received.

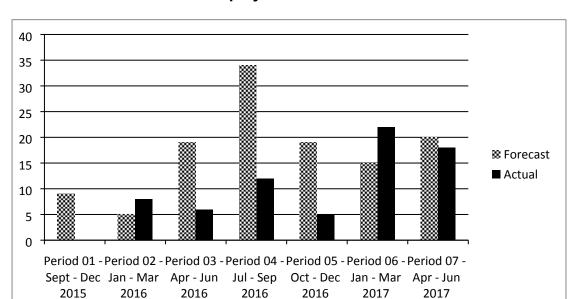
1 project is Amber:

Osmani Trust - Education & Employment

Under performance against key targets for this period has resulted in an Amber rating.

Key Routeways to Employment outputs to date - Period 01 - 07



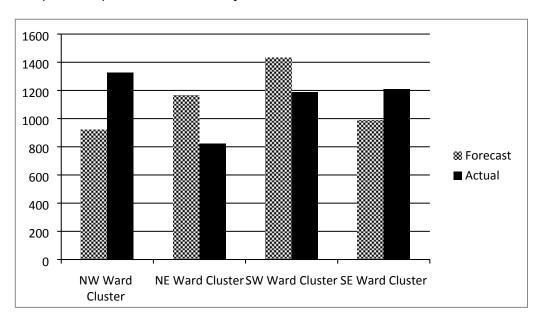


Number of residents into employment - Period 01 - 07

Social Welfare Advice Services

Geographical Breakdown

The table below shows the number of beneficiaries supported during the period April to June 2017 by Ward Cluster:



NW Ward Cluster	NE Ward Cluster	SW Ward Cluster	SE Ward Cluster
 Bethnal Green Spitalfields & Banglatown St Peter's Weavers 	Bow East Bow West Bromley North Bromley South Mile End	Shadwell St Dunstans St Katherine's & Wapping Stepney Green Whitechapel	Blackwall & Cubitt Town Canary Wharf Island Gardens Lansbury Limehouse Poplar

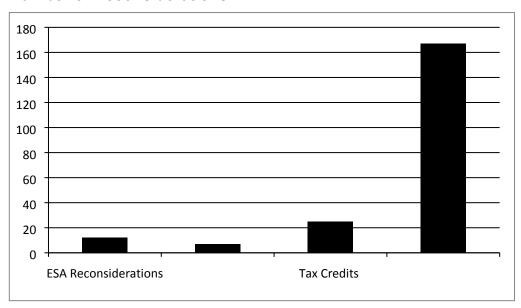
Social Welfare Advice Services Project Portfolio - Place

No. of live	No. of projects	No. of projects	No. of projects
projects – Apr-	classed as	classed as	classed as
Jun 2017	GREEN	AMBER	RED
11	11	0	0

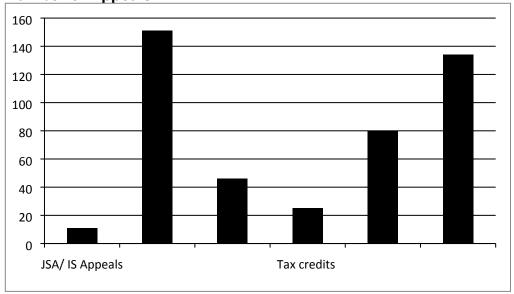
There 11 active projects in this category; all of which are classed as 'Green' and are on course to meet the agreed expenditure targets, service outputs and outcomes as indicated in monitoring reports received.

Key Social Welfare Advice outcomes achieved in the quarter include:

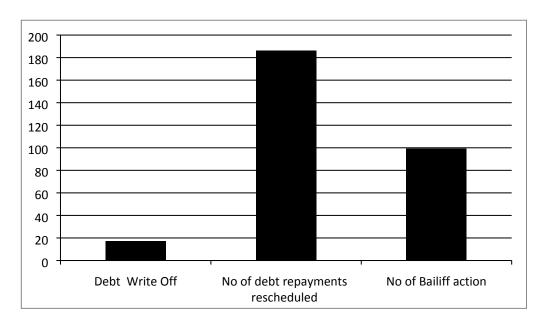
Number of Reconsiderations



Number of Appeals



Debt Outcomes



Housing Outcomes

